


Pulse counters, electromechanical

Micro counters

High shock resistance, for DIN-rail (AC+DC)

SK07



The micro-totalizers SK07 boast a very high level of shock

Their DIN-rail mounting allows them to be installed quickly and easily in a wide range of application areas.

Characteristics

- 7-digit micro-totalizers.
- Rail mounting to EN 50022.
- · Base mount counters.
- · Large optical figures.
- Low power consumption.
- · Small dimensions.

Benefits

- · High shock resistance.
- · Stores values if power fails.
- · Long service life.

Applications

General quantity counting, installation in control cabinets and distribution boxes.

Type series

Description Туре Order information SK07.1 Base mounting and rail mounting

For options please give exact counter type, voltage and options e.g.: SK07.1 - 9 V DC/0 - temperature range -20 °C ... +70 °C [-4 °F ... +158 °F]

Technical data				
Electrical connection	1	clamp terminal for cable diameter up to 2.5 mm², tightening torque max. 0.8 Nm		
Power consumption	o+ 20 °C [60 °E]	tightening torque max. 0.0 Min		
rower consumption	at 10 Hz (type 0) at 25 Hz (type 1) at 10 Hz (type a0)	approx. 50 mW approx. 250 mW approx. 800 mVA		
Rated voltage type 0 type 1 type a0		1.5/3/4.5/5/6/12 V DC, -10 %, +20 % 3/4.5/5/6/12/24 V DC, ±10 % 12/24/115/230 V AC, ±10 %		
Counting frequency		max. 10 and 25 Hz		
Pulse duration	at 10 Hz at 25 Hz	min. 50 ms (type 0 and a0) min. 20 ms (type 1)		
Cycle duration factor		100 %		
Number of digits		7		
Counting system		adding		
Height of figures (opt	ical)	4 x 1.2 mm [0.16 x 0.047"]		
Color of figures		white on black		
Reset		no reset		
Operating temperature		-10 °C +60 °C [+14 °F +140 °F] (non-condensing)		
Relative humidity at +30 °C [+86 °F]		≤ 80 % (non-condensing)		
Altitude		up to 2000 m [6562']		
Mounting position		horizontal, other on request		

 $> 50 \times 10^6$ pulses

Protection		IP50 (front side)
Housing		plastic black PC (Polycarbonate)
Weight		55 g [1.94 oz]
Device safety	designed to protection class application area	EN 61010 part 1 2 pollution level 2

Options

- electrical connection: flat pin 0.8 x 6.3 mm [0.032 x 0.25"],
- Art. no.: 1.1X2.X01.XXX.011
- different voltages
- different digit colors
- different temperature range depends on type -30 °C ... +85 °C [-22 °F ... +185 °F] or -20 °C ... +70 °C [-4 °F ... +158 °F]

Approvals						
UL compliant in accordance with	File no. E128604					
CE compliant in accordance with						
EMC Directive	2014/30/EU					
RoHS Directive	2011/65/EU					
Low Voltage Directive	2014/35/EU					

Operating life



Pulse counters, electromechanical

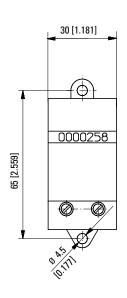
Micro counters

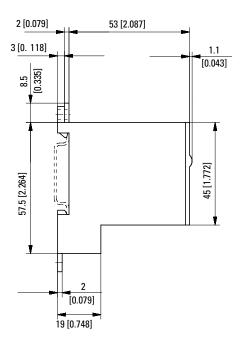
High shock resistance, for DIN-rail (AC+DC)

SK07

Base- and rail mounting Type SK07.1







			Art. no.				
Туре	Voltage	Display	12 V	24 V	115 V	230 V	
SK07.1	DC (10 Hz) / 0	7 digits	1.132.101.012	1.132.101.013 ¹⁾			
	DC (25 Hz) / 1		1.132.101.032	1.132.101.033 ¹⁾			
	AC (10 Hz) / a0			1.132.101.051 ¹⁾	1.132.101.054 ¹⁾	1.132.101.056 ¹⁾	

1) Stock types