

Compact-Line

Measuring wheel system MWE21

Features

• Compact measuring wheel system

For the tightest installation spaces with flexible mounting options: vertical, horizontal or overhead. Encoders can be mounted on both sides of the spring arm in 30° steps.

• Wide range of encoders

Incremental Sendix encoder with a max. resolution of up to 2500 pulses/revolution as well as absolute encoders for different communication interfaces such as IO-Link for integration in Industry 4.0 concepts. With spring arm, contact force max. 20 N

With incremental or absolute encoder with clamping flange ø 36 mm or ø 40 mm.

Measuring wheel systems from Kübler are the ideal solution for reliable speed measurement, position detection and length measurement in applications with linear movements. These are recorded rotationally via the measuring wheel with attached encoder directly on the surface of the material to be measured and converted into linear data.

The compact measuring wheel system MWE21 with adjustable preload can be integrated very flexibly even in the tightest installation spaces.

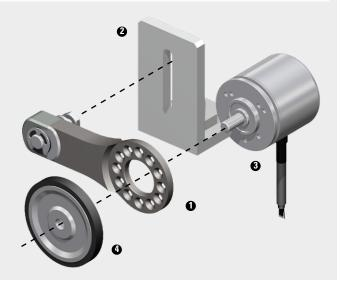


• Suitable measuring wheels for all measuring surfaces Circumference 200 mm or 6" - measuring wheel coating available with 0-ring, smooth plastic or diamond knurl surface.

• Contact force up to max. 20 N With adjustable preload and mechanical spring deflection limitation for a long service life. The integrated spring ensures a working range of the measuring wheel of up to 16 mm vertical to the measuring surface to compensate for tolerances.



0	Spring arm:	MWE20
0	Mounting bracket:	optional
6	Encoder:	Clamping flange ø 36 mm or ø 40 mm
Ø	Measuring wheel:	Circumference 200 mm or 6"





Compact-Line Measuring wh	neel system MWE21	With spring arm, contact force max. 20 N
Order code with incremental encoder	8.MWE21 . 1 X 1 .	
 Encoder version incremental Mounting bracket without mounting bracket with mounting bracket Measuring wheel, circumference / coating 21 = 200 mm / diamond knurl (aluminum) 24 = 200 mm / plastic smooth (PU) 27 = 200 mm / 0-ring (NBR) 61 = 6" / plastic smooth (PU) 67 = 6" / 0-ring (NBR) (other measuring wheels on request) 	40 = KI: (othe C Outp see U Type see C Puls see	r encoders on request) put circuit / supply voltage encoder data sheet encoder e of connection data sheet encoder e rate data sheet encoder
Order code with absolute encoder	8.MWE21 . 2 X 1 .	
 Encoder version absolute Mounting bracket without mounting bracket with mounting bracket with mounting bracket Measuring wheel, circumference / coating 21 = 200 mm / diamond knurl (aluminum) 24 = 200 mm / plastic smooth (PU) 27 = 200 mm / 0-ring (NBR) 61 = 6" / diamond knurl (aluminum) 64 = 6" / plastic smooth (PU) 67 = 6" / 0-ring (NBR) (other measuring wheels on request) 	M1 = M3 M3 = M3 M8 = M3 (other @ Outpuse @ Outpuse see @ Type see @ + ① +	збб3 <u></u> 3668 СП орел

Calculation of the linear resolution

	Measuring step (distance/pulse)		Resolution (pulses/distance)	
Calculation	distance ppr =	Measuring wheel circumference Pulse number encoder	 distance =	Pulse number encoder Measuring wheel circumference
Example 1 Measuring wheel circumference = 200 mm Pulse number encoder = 1000 ppr	200 mm 1000 ppr =	0.2 mm / puls	1000 ppr 200 mm =	= 5 pulses / mm
Example 2 Measuring wheel circumference = 6 inch Pulse number encoder = 600 ppr	<u>6 inch</u> =	0.01 inch / puls	600 ppr 6 inch =	= 100 pulses / inch

1) Clamping flange 36 or 40 mm / shaft ø 6 mm - only relevant for ordering an encoder as a single component.


2



Single components					Order no.
Spring arm MWE20		comb	inable w	ith Kübler encoders:	
20		incre	mental:	Sendix Base KIS40, 3610	8.MWE20.111.00.0000.000
	0000	absol	ute:	Sendix F36xx, M36xx	8.MWE20.211.00.0000.000
Aeasuring wheels		Optio	n 🚯	circumference / coating	
		21 24 27		200 mm / diamond knurl (aluminum) 200 mm / plastic smooth (PU) 200 mm / 0-ring (NBR70)	8.0000.3215.0006 8.0000.3245.0006 8.0000.3275.0006
		61 64 67		6" / diamond knurl (aluminum) 6" / plastic smooth (PU) 6" / O-ring (NBR70)	8.0000.3615.0006 8.0000.3645.0006 8.0000.3675.0006
				(other measuring wheels on request)	
Evaluation					Order no.
reset counter Codix 924	Multifunction device: - Tachometer with limit valu - Position indicators with li - Time preset counter				6.924.01XX.XXX
Accessories					Order no.
Aounting bracket	Material: Aluminium				8.0000.7000.0065
)-rings				g wheel circumference 200 mm g wheel circumference 6"	8.0000.7000.0067 8.0000.7000.0066

Further accessories can be found at: kuebler.com/accessories Cables and connectors can be found at: kuebler.com/connection-technology





4



Compact-Line

Measuring wheel system MWE21

With spring arm, contact force max. 20 N

Technical data

Mechanical characteristics spring arm MWE21		
Materials	spring spring arm	spring steel aluminum
Weight		37 g
Contact force, max.		20 N
Spring deflection, max.		16 mm
Preload, recommended		5 N (approx. 6,5 mm spring deflection)
Operating travel, recomme (continuous)	ended	±4 mm ¹⁾ (from the recommended preload)
Spring operating life		2.0 Mio. cycles ²⁾


File no. E224618				
CE compliant in accordance with				
2014/30/EU				
2011/65/EU				

Operating deflection is measured after preload applied and with/for continuous operations.
 Life of spring is measured with operating deflection at 1 Hz.



Compact-Line Measuring wheel system MWE21 With spring arm, contact force max. 20 N Dimensions Dimensions in mm [inch] Spring arm MWE20 in combination with meeasuring wheel and encoder KIS40 54 [2.126] 1 Fixing screw M4 x 6 20 0.787 Ø40 [1.575] for measuring wheel Ø Æ 2 Hexagon nut M6 3 Toothed washer 4 Encoder D 63.5 [2.5] 4 38 [0.16] [1.48] 2 14 1 Measuring wheel A mm [inch] ø B mm [inch] circumference 200 mm 108.4 [4.27] 63.7 [2.52] 6" 100.8 [3.97] 48.5 [1.91]

\boldsymbol{D} for measuring wheel with coating:



Mountig bracket

