

Sensor - Ants Safe

LES₀₃

Safe position and speed detection





The sensor Ants LES03 is an extremely robust, compact and noncontact measuring system. With a resolution of 0.5 mm and a travel speed of up to 8 m/s, both absolute position values and the speed of the elevator car are determined slip-free via a non-contact measuring principle.

In combination with the Safe Gear Trigger SGT02, mechanical overspeed govenors can be replaced as the Kübler Safe-System LES03/SGT02.

In the Kübler Safe-System LES03/SGT02/PSU02, a large number of additional safety functions are realized by the evaluation unit PSU02.







Features and benefits

· Safe position and speed detection

The SIL3-certified measuring system consisting of sensor and code band provides speed information in addition to the absolute position values.

100 % slip-free

Mounting on, next to or underneath the lift car always provides direct position feedback without the effect of possible slippage of the suspension means.

Maximum compactness

With its compactness, the sensor is not only easy to install, but can also be integrated into the tightest installation spaces. Even in glass lifts, it blends in very well with the overall appearance of the lift system.

· Teaching the rated speed

By means of configuration strips, the sensor can be easily taught to the respective rated speed of the elevator system.

· Electronic overspeed governor

In combination with the SGT02 as a safe system, the traditional mechanical overspeed governor can be replaced.

Functional principle LES03

The sensor Ants LES02D consists of two independently operating detection systems. SCAN1 and SCAN2 are measured sections detected via the micro controllers MC1 and MC2.

The micro controllers compare the recorded data with each other (internal cross comparison) and then transmit the safe speed data, position data and error information via a common channel as a proprietary CAN protocol.





Sensor - Ants Safe

LES03

Safe position and speed detection

Required components for the use of the LES03 sensor









Order code Sensor

8.LES03





- Type of mounting
- 1 = with mounting plate
- 2 = without mounting plate (T-slot mounting)
- Interface / supply voltage
- 1 = CAN / 10 ... 30 V
- Type of connection
- 1 = cable, 3 m [9.84'], open cable end
- A = cable, special lengths, shielded, open cable end *)
- Special lengths on request: 5 m, 7 m, 10 m order code expansion .XXXX = length in dm ex.: 8.LES03.111A.1111.0000.0050 (for cable length 5 m)

- Interface profile
- 11 = CAN (1-channel), proprietary
- Rated speed of the elevator system
- 1 = not preset

The rated speed must be taught in once with the "Configuration strip". The speed for the installation mode is preset with 0.3 m/s.

Order code Configuration strip

8.CSType



Rated speed XXXX = cm/s

Ex.: 8.CS.1111.0160 (for 1.6 m/s)

Order code Coded band, absolute

8.LEX.BA

0020 = 20 m

0025 = 25 m



Measuring lengths XXXX = lengths in meters (max. length = 392 m)

Standard lengths 0010 = 10 m0040 = 40 m0015 = 15 m0050 = 50 m

0090 = 90 m0100 = 100 m 0392 = 392 m

Intermediate lengths < 100 m as from 5 pieces,

Stock types

0025 = 25 m

0010 = 10 m0030 = 30 m0015 = 15 m0040 = 40 m0020 = 20 m0392 = 392 m

0030 = 30 m0080 = 80 m> 100 m on request

0060 = 60 m

0070 = 70 m

Mounting kit LES.MK

8.LES.MK.0001

Mounting kit for sensor Ants LES03

Accessories

EMC - Shield terminal

For an EMC-compliant installation of the cable

8.0000.4G06.0312



Sensor – Ants Safe

LES03

Safe position and speed detection

Technical data

Mechanical characteristics				
Code		absolute, 16 bit		
Max. measuring length		392 m		
Speed	certified	8 m/s ¹⁾		
Resolution	certified functional	1 mm 0.5 mm		
Accuracy		±1 mm		
Type of connection		cable 3 m with open end further lengths up to max. 10 m on request		
Weight		550 g [19.4 oz]		
Housing (material)		aluminum		
Dimensions	LxWxH	126 x 55 x 37 mm [4.96 x 2.17 x 1.46"]		

Safety characteristics	
Classification	SIL3
PFH _d value	< 10 ⁻⁸ h ⁻¹
Mission time / Proof test interval	20 years

Weight		550 g [19.4 oz]		Max. length	
Housing (material)		aluminum	.	Weight	
Dimensions	LxWxH	126 x 55 x 37 mm [4.96 x 2.17 x 1.46"]		Thermal expa	nsion
Electrical characteristic	cs			Standards /	Directives / Cer
Supply voltage		10 30 V DC		Standards	standards for ele

Technical data coded band LEX.BA			
Material	V2A spring-loaded stainless steel, chamfered edges		
Dimensions	16 x 0.4 mm [0.63 x 0.016"]		
Max. length	392 m		
Weight	50 g / m [1.76 oz/m]		
Thermal expansion	16 x 10 ⁻⁶ / K between 20 °C 100 °C		

Electrical characteristics			
Supply voltage	10 30 V DC		
Reverse polarity protection	yes		
Power consumption	max. 100 mA		
Interfaces	CAN proprietary		

Standards / Directives / Certificates				
Standards	standards for elevators	EN 81-20/21/50		
UL compliant in	n accordance with	File no. E498900		
CE compliant in accordance with				
	EMC Directive	2014/30/EU		
	RoHS Directive	2011/65/EU		
	Elevator Directive	2014/33/EU		

Environmental conditions	
Protection acc. to EN 60529	IP54
Humidity	< 90 % (non condensing)
Working temperature	-10 °C +70 °C [+14 °F +158 °F]
Storage temperature	-15 °C +80 °C [+5 °F +176 °F]
Air pressure (operating altitude)	800 1013 hPA (up to 2000 m above NN)

Terminal assignment Ants LES03

Interface	Type of connection	Cable					
1	1, A	Signal:	+V	0 V / GND	CAN_H	CAN_L	
CAN		Core color:	BN	WH	GN	YE	

⁺V: Supply voltage +V DC

⁰ V: Supply voltage ground GND (0 V)

¹⁾ Reference is the nominal speed of the elevator facility.

²⁾ The sensor switches to error mode for speeds > 12 m/s.

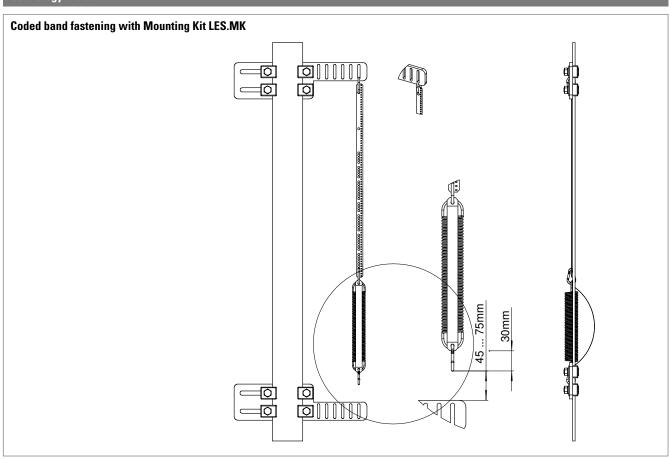


Sensor - Ants Safe

LES03

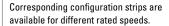
Safe position and speed detection

Technology in detail



Teach-in of the rated speed via configuration strips

The configuration strip for the respective rated speed is inserted into the LES03 sensor during commissioning. An LED visualizes the respective taught-in rated speed with a flashing pattern. In this way, the certifying agency can also validate the configuration at any time.









Can be assembled into sets by means of fastening eyelet





Sensor – Ants Safe

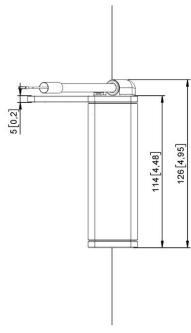
LES03

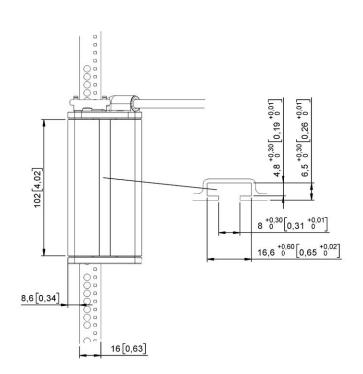
Safe position and speed detection

Dimensions

Dimensions in mm [inch]

Sensor





without mounting plate 55[2,17]

with mounting plate

