

LED frequency displays

Measuring range 1/min or 1/sec HRA-measurement (DC)

Codix 522



The Codix 522 is a simple voltage powered frequency display / tachometer.

Display in 1/min or 1/sec, freely scalable, for fast and slow count pulses, with 6-digit LED display for NPN, PNP input signals, with fast HRA measurement system (High Rate Accuracy).



10 ... 30 V

Supply voltage



DIN front bezel











Temperature

programming

Frequency display/

Frequency display with HRA

Powerful

- · Very bright LED display, 8 mm high.
- Fast count input input frequency max. 60 kHz.
- · Robust housing IP65 protected.
- Very accurate precise frequency measurement principle (HRA - High Rate Accuracy System) Frequencies up to 38 Hz are calculated using time-interval (period duration) measurement. Frequencies > 38 Hz are calculated using a special time base (gate time) measurement. A very high accuracy of < 0.1 % is achieved, even with very short gate times. The resulting measurement is available after a max. of 50 ms.

User-friendly and universal

- Large keys can also be operated when wearing gloves.
- · Simple uniform menu-driven programming and operation. Possible to enter the programming also during operation with a confirmation prompt.
- Individually programmable scaling multiplication and division factor (0.0001 to 99.9999), to display corresponding engineering units, e.g. frequency in Hz and speed in RPM.
- Programmable decimal point, can be set from 0.0 to 0.000 (this determines the resolution).
- Programmable delay until 0 is displayed.
- Display in 1/min or 1/sec.
- As an alternative to the HTL inputs, devices with a 4 ... 30 V DC input level are available.
- · Optional output for zero-speed monitoring.

Order code

6.52201|X|



Output

1 = optocoupler output 2 = no output

Input switching level 0 = Standard (HTL)

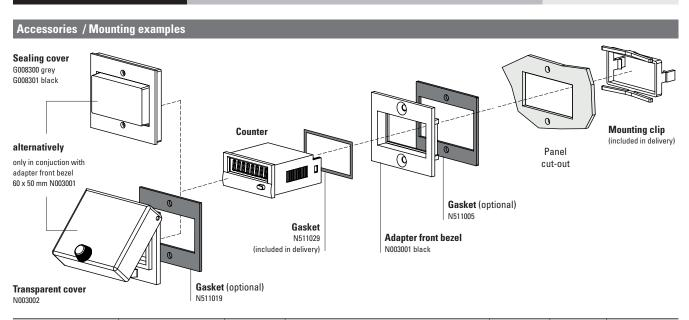
A = 4 ... 30 V DC level

Delivery specification

- Pulse counter
- Front bezel for screw mounting (T008181) 56 x 40 mm [2.20 x 1.57"], panel cut-out 50 x 25 mm [1.97 x 0.98"]
- Front bezel for clip mounting (T008180) 53 x 28 mm [2.09 x 1.10"], panel cut-out 50 x 25 mm [1.97 x 0.98"]
- Gasket
- Instruction manual, multilingual



LED frequency displays Measuring range 1/min or 1/sec HRA-measurement (DC) Codix 522



Sealing cover P65 Sealing cover P65 Sealing cover P65 Sealing cover P65		Type / size	Description		Order no.	suitable gasket
[2.20 x 1.57" to cut-out 45 x 22.2 mm [1.77 x 0.94"] anthracite T008181	Adapter front bezel			black	T008165	N511015
[2.83 x 1.42"] to cut-out 45 x 22.2 mm [1.77 x 0.94"] silver anodised as set 60 x 50 mm [2.36 x 1.97"] for cut-out 45 x 29 mm [2.13 x 1.14"] to cut-out 45 x 22.2 mm [1.77 x 0.94"] screw mounting 48 x 48 mm [1.89 x 1.89"] for cut-out 45 x 22.2 mm [1.77 x 0.94"] black Transparent cover [P65] 1 Dv (mounted on bezel) cover lockable, for cut-out 54 x 29 mm [2.13 x 1.14"], only in conjuction with adapter front bezel for cut-out 54 x 29 mm [2.13 x 1.14"], only in conjuction with adapter front bezel for cut-out 54 x 29 mm [2.13 x 1.14"], only in conjuction with adapter front bezel for cut-out 54 x 29 mm [2.13 x 1.14"], only in conjuction with adapter front bezel for cut-out 54 x 29 mm [2.13 x 1.14"], only in conjuction with adapter front bezel for cut-out 54 x 29 mm [2.13 x 1.14"], only in conjuction with adapter front bezel for x 50 mm N003001			to cut-out 45 x 22.2 mm [1.77 x 0.94"]			N511045
[2.36 x 1.97"] to cut-out 45 x 22.2 mm [1.77 x 0.94"] screw mounting				silver anodised	162704Set	-
Sealing cover Interpretation Inter		P MANAGEM AND A PROPERTY OF THE PARTY OF THE	to cut-out 45 x 22.2 mm [1.77 x 0.94"]	black	N003001	N511005
For cut-out 54 x 29 mm [2.13 x 1.14"],				black	T008883	-
(mounted on bezel) (mounted on bezel) for cut-out 54 x 29 mm [2.13 x 1.14"], only in conjuction with adapter front bezel 60 x 50 mm N003001	•	K1		grey transparent/		-
Gasket counter 48 x 24 mm (for installation in adapter front hezel) N511029	•	(mounted on	for cut-out 54 x 29 mm [2.13 x 1.14"], only in conjuction with adapter front bezel		N003002	N511019
49 x 25 mm N511034	Gasket counter		48 x 24 mm (for installation in adapter front bezel) 49 x 25 mm			
Mounting frame cut-out 50 x 25 mm [1.97 x 0.98"] via adapter T008180 for snap-on mounting on 35 mm [1.38"] top-hat DIN rail	Mounting frame	50 x 25 mm	for snap-on mounting on	chromated	G300004	-
Enclosure blind 48 x 24 mm [1.89 x 0.94"] for cut-out 45 x 22.2 mm [1.77 x 0.94"] anthracite G003836 — and cut-out 50 x 25 mm [1.97 x 0.98"]	Enclosure blind	- 1		anthracite	G003836	-

incl. in delivery



LED frequency displays Measuring range 1/min or 1/sec HRA-measurement (DC) Codix 522

Technical data

General technical data				
Display		6 digits, red 7 segment LED display; 8 mm [0.32"] high		
Data backup		EEPROM		
Operating temperature	10 26 V DC > 26 30 V DC	-20 °C +65 °C [-4 °F +149 °F] -20 °C +55 °C [-4 °F +131 °F] (non-condensing)		
Storage temperature		-25 °C +70 °C [-13 °F +158 °F]		

Electrical characteristics	
Supply voltage	1030 VDC, with integrated
	reverse polarity protection
Current consumption	max. 50 mA

Mechanical characteristics	
Housing	front panel mount 48 x 24 mm [1.89 x 0.94"] acc. to DIN 43700; RAL 7021, dark grey
Protection	IP65 (front side)
Weight	approx. 50 g [1.76 oz]
Vibration resistance acc. to EN 60068-2-6	10 55 Hz / 1 mm [0.04"] / 30 min
Shock resistance acc. to EN 60068-2-27	100 G: 2 ms 10 G: 6 ms

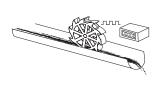
Inputs		
Polarity of inputs		programmable, NPN or PNP
Input resistance		approx. 5 kΩ
Counting frequency		max. 60 kHz, can be damped to 30 Hz
Measurement principle / Acc	uracy	Gate and/or time interval (period duration) measure ment, with high accuracy <0.1 % (HRA)
Input switching level (HTL)	LOW HIGH	0 0.2 x U _B [V DC] 0.6 x U _B 30 V DC
Input switching level at 4 3	LOW	0 2 V DC 4 30 V DC

Outputs (optional)	
Optocoupler output	max. 30 V DC, 10 mA

Approvals	
UL compliant in accordance with	File no. E128604
CE compliant in accordance with	
EMC Directive	2014/30/EU
RoHS Directive	2011/65/EU

Applications for speed and frequency displays

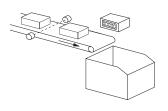
- Rotary speed applications, e.g. OEM equipment or retrofitting to drilling machines
- OEM equipment for flow rate measuring, e.g. current flow rate; production data such as volume/time
- Speed applications on motors, turbines, machines; feed-rate measurement
- Recording of production rates
- Frequency measurement



Mass flow rate

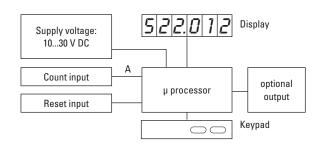


Drilling machine head, rotary speed



Production rate

Block diagram



Terminal assignment

PIN	without optocoupler
1	10 30 V DC
2	0 V GND
3	INP
4	_
5	_

1	2	3	4	5	6	7

PIN	with optocoupler (NPN)
1	10 30 V DC
2	0 V GND
3	INP
4	-
5	_
6	Emitter
7	Collector

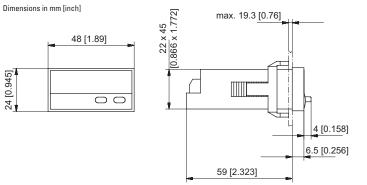


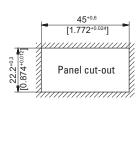
LED frequency displays

Measuring range 1/min or 1/sec HRA-measurement (DC)

Codix 522

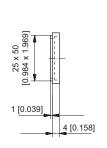
Dimensions

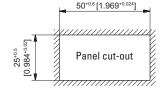




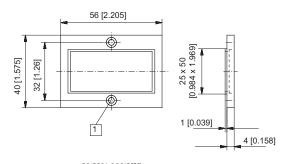
Front bezel for clip mounting (included in delivery)

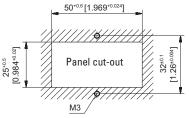
53 [2.087]





Front bezel for screw mounting (included in delivery)





1 Countersinking Af3, DIN 74